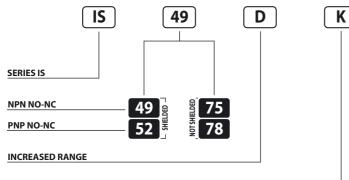


Amplified Inductive Sensors Ø 30

AMPLIFIED INDUCTIVE SENSORS INCREASED RANGE 10÷30 VDC 4 WIRES NPN OR PNP OUTPUT

- Four-wire sensors Increased range, shielded, not shielded Range, 15mm to 20mm Short housing Cable or M12 quick connect models 200mA NPN or PNP
- **Operation LED** •

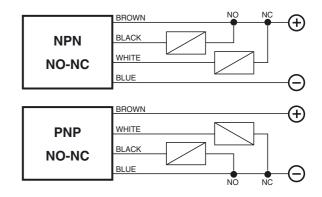
Identification code



CONNECTOR OUTPUT M12

	SHIELDED	NOT SHIELDED		
NOMINAL SWITCHING DISTANCE (Sn)	15 mm	20 mm		
NOMINAL VOLTAGE	10 ÷ 30 VDC (-15 / +10%)			
RESIDUAL RIPPLE	≤ 10%			
HYSTERESIS	< 10%			
MAX. OUTPUT CURRENT	200 mA			
RESIDUAL CURRENT	< 10 mA			
VOLTAGE DROP	< 1.2 V (I = 100 mA)			
OPERATION LED	Yellow			
SWITCHING FREQUENCY	200 Hz			
START UP DELAY	≤ 75 mS			
REPEATABILITY	≤ 3%			
SHORT CIRCUIT PROTECTION	Present (self-resetting)			
ELECTRIC PROTECTIONS	Against polarity reversal - inductive loads			
TEMPERATURE LIMITS	- 25 ÷ +70 °C			
PROTECTION DEGREE	IP 67			
CABLE LENGTH	2 m			
CABLE SECTION	3 x 0,25 mm ²			
HOUSING MATERIAL	Nickel-plated brass			
WEIGHT - Cable output -	210 g			
WEIGHT - K connector output -	170 g			

Wiring diagrams



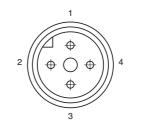
ELECTRONIC SENSORS

SINCERT

IS Series

E Ø

Connection with connector M12 (K)



View of quadripole male connector.

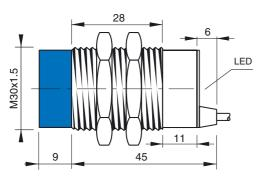
CONFIGURAZIONE CONTATTI

	Available	Contacts numbers			
		1	2	3	4
	(NO + NC)	+	NC		NO

	Available	Contacts numbers			
		1	2	3	4
	(NO + NC)	+	NC	—	NO

Dimensions (mm)

CONFIGURATION WITH CABLE



Note: the front part in blue refers to not shielded models.

CONFIGURATION WITH CONNECTOR K

